

Hadron Physics with AMBER at CERN

Jan Friedrich
Technical University of Munich

ORIGINS
Excellence Cluster

31 July 2021

On behalf of the AMBER Collaboration



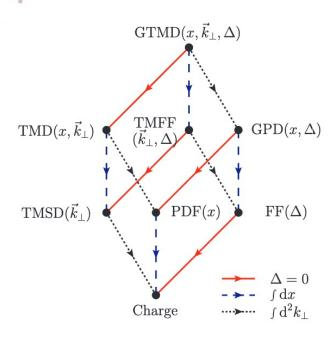
in memoriam Simon Eidelman



Open Questions in Hadron Physics

AMBER

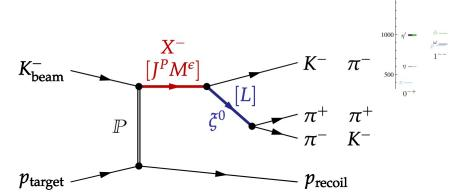




The complete picture: Wigner distributions

[from: Lorcé, Pasquini, Vanderhaeghen, JHEP05 (2011)]

The excitation scheme of hadronic systems





Measurable quantities: (iso)spin-parity, masses, couplings and decay widths

[from: Grube, EHM workshop (2020)]



A fundamental question:

how do the hadron masses come about?

Pion




- $M_{\pi} \sim 140 \text{MeV}$
- Spin 0
- 2 light valence quarks

Kaon



- $M_K \sim 490 \text{MeV}$
- Spin 0
- 1 light and 1 "heavy" valence quarks

Proton

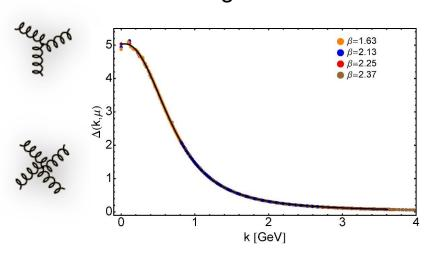


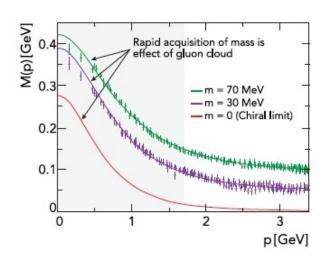
- $M_p \sim 940 \text{MeV}$
- Spin 1/2
- 3 light valence quarks
- As composite systems, hadrons are to be understood in terms of their constituents: the QCD quarks and gluons
- The Higgs mass of the valence quarks contributes only little to the physical hadron masses
- Pion-to-proton mass ratio 1/7 much different from the constituent-quark inspired value of 2/3



Emergent Hadron Mass and how to better understand it

- Dynamic generation of mass in continuum QCD
- Gluon self-interaction in the infra-red leads to gluon "self-mass generation"





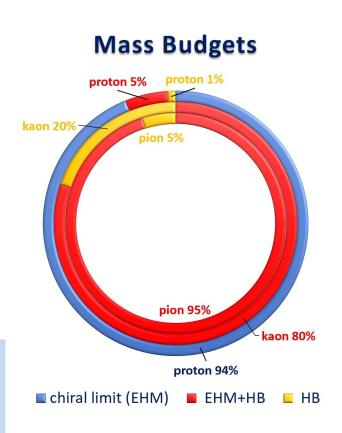
- Emergence of Hadron Mass is to some extent understood within continuum and lattice QCD calculations
- Prove and provide more input by measurement of
 - Quark and gluon PDFs of pion, kaon and proton
 - Hadron radii as consequence of confinement
 - Mass spectra of excited mesons



EHM for proton, pion and kaon

- The mass composition of the proton is structurally different from that of pions and kaons
- Pions and kaons are the Nambu-Goldstone bosons of the (approximate and spontaneously broken) chiral symmetry of strong interaction
- In the chiral limit
 - the mass of the proton remains basically unchanged
 - pions and kaons are massless

Thus for a full understanding the partonic structure of hadrons, the meson PDFs must be known on a similar level as those of the nucleon





A new

AMBER

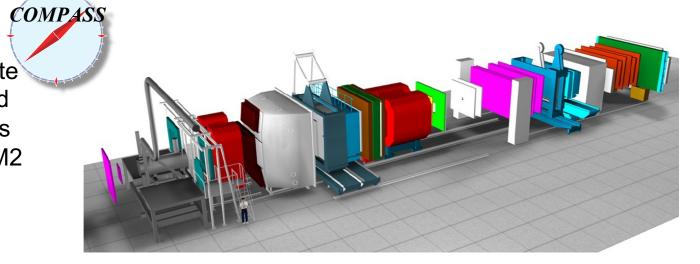
6

Apparatus for Meson and Baryon Experimental Research

Successor of

with appropriate extensions and modernisations

at the CERN M2 beamline



Run 3 Run 4

Phase-1 Proposal



 Approved by the CERN Research Board in Dec 2020 Phase-2



Submission planned for Jan 2022



AMBER physics program

AMBER

Program	Physics Goals	Beam Energy [GeV]	Beam Intensity [s ⁻¹]	Trigger Rate [kHz]	Beam Type	Target	Earliest start time, duration	Hardware additions
muon-proton elastic scattering	Precision proton-radius measurement	100	4 · 10 ⁶	100	μ^{\pm}	high- pressure H2	2022 1 year	active TPC, SciFi trigger, silicon veto,
Hard exclusive reactions	GPD E	160	2 · 10 ⁷	10	μ^{\pm}	NH ₃	2022 2 years	recoil silicon, modified polarised target magnet
Input for Dark Matter Search	p production cross section	20-280	5 · 10 ⁵	25	p	LH2, LHe	2022 1 month	liquid helium target
<u>p</u> -induced spectroscopy	Heavy quark exotics	12, 20	5 · 10 ⁷	25	\overline{p}	LH2	2022 2 years	targer spectrometer: tracking, calorimetry
Drell-Yan	Pion PDFs	190	7 · 10 ⁷	25	π^{\pm}	C/W	2022 1-2 years	
Drell-Yan (RF)	Kaon PDFs & Nucleon TMDs	~100	10 ⁸	25-50	K^{\pm}, \overline{p}	NH ₃ , C/W	2026 2-3 years	"active absorber", vertex detector
Primakoff (RF)	Kaon polarisa- bility & pion life time	~100	5 · 10 ⁶	> 10	<i>K</i> ⁻	Ni	non-exclusive 2026 1 year	
Prompt Photons (RF)	Meson gluon PDFs	≥ 100	5·10 ⁶	10-100	K^{\pm} π^{\pm}	LH2, Ni	non-exclusive 2026 1-2 years	hodoscope
K-induced Spectroscopy (RF)	High-precision strange-meson spectrum	50-100	5·10 ⁶	25	<i>K</i> ⁻	LH2	2026 1 year	recoil TOF, forward PID
Vector mesons (RF)	Spin Density Matrix Elements	50-100	5·10 ⁶	10-100	K^{\pm}, π^{\pm}	from H to Pb	2026 1 year	

Phase-1
with conventional
hadron and muon
beams
2022 → 2028

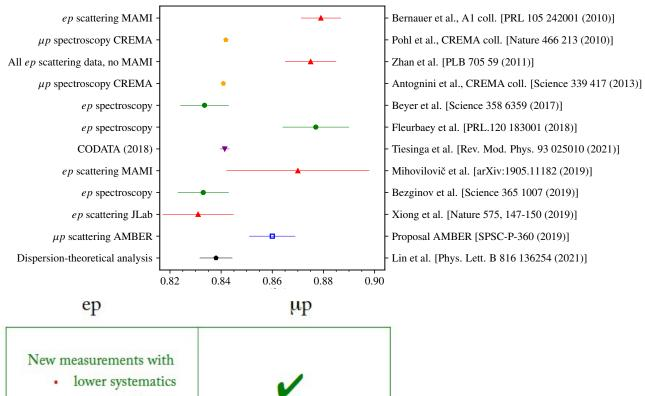
Phase-2
with conventional
and rf-sparated
beams
2029 and beyond

Table 2: Requirements for future programmes at the M2 beam line after 2021. Muon beams are in blue, conventional hadron beams in green, and RF-separated hadron beams in red.



Proton radius measurement





Spectroscopy

Scattering

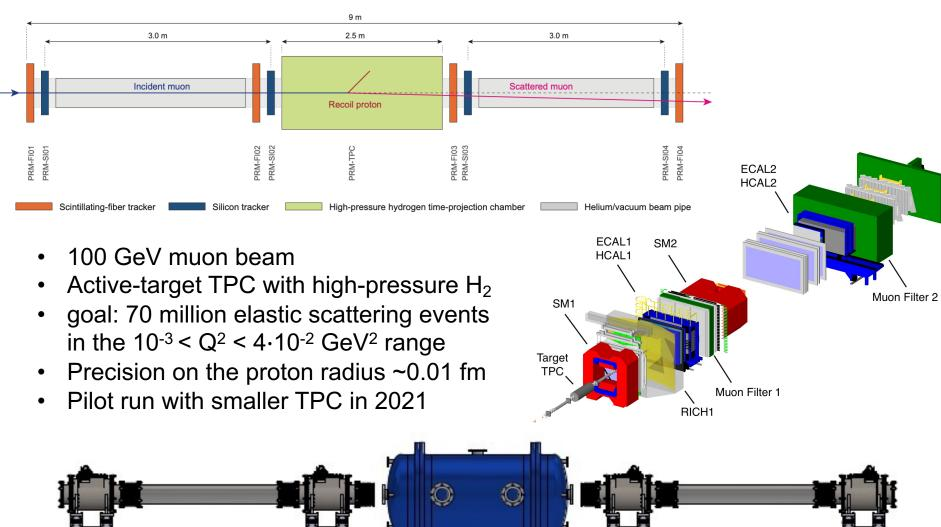
New measurements with lower systematics new transitions	~
New measurements with lower systematics reaching lower Q ² ProRAD, ULQ2, ISR @ MESA, PRad	No data yet. MUSE at PSI coming soon

μp scattering:

- Different systematic uncertainties
- small radiative corrections

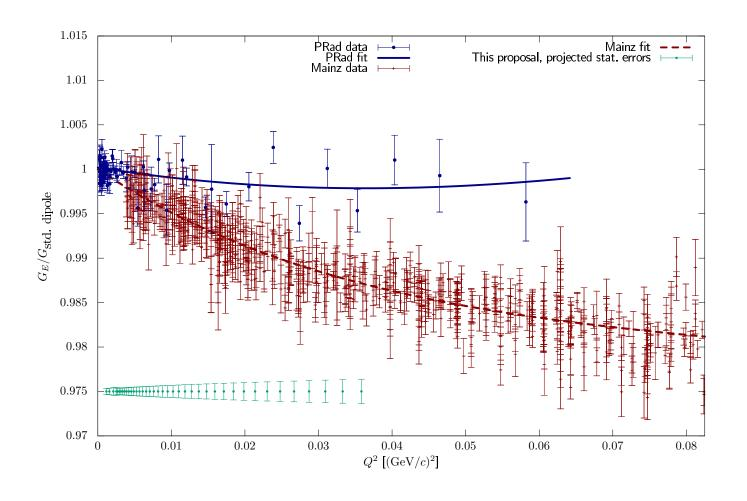


Muon-proton scattering at high energy





Precision on the proton form factor **AMBER** measurement with 100 GeV muons

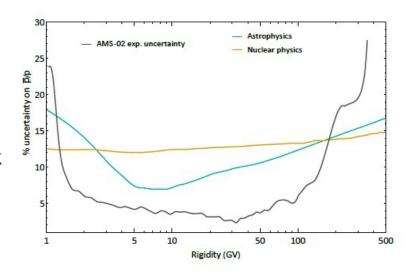


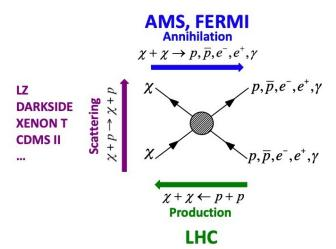


Search for Dark Matter

AMBER

- New AMS(2) data the antiparticle flux is well known now (few % prec.) (http://dx.doi.org/10.1103/PhysRevLett.117.091103)
- Two types of processes contribute SM interactions (proton on the inter-stellar matter with the production for example of antiprotons) and contribution from dark particle – antiparticle annihilation;
- In order to detect a possible excess in the antiparticles flux a good knowledge of inclusive cross sections of p-He interaction with antiparticles in the final state is a must, currently the typical precision is of 30-50%.





AMBER proton beam: from a few tens of GeV/c up to 250 GeV/c, in the pseudo-rapidity range 2.4 < η < 5.6. Goal is to measure the doubly differential (momentum and pseudo-rapidity) antiproton production cross section from p+H and p+He at different proton momenta (50, 100, 190, 250 GeV/c).



Antiproton production cross section

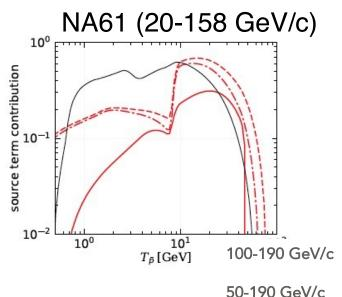


The impact of the proposed p + p measurements on constraining the production of cosmic anti-protons versus their kinetic energy. Each curve represents the fraction of anti-proton production phase space as constrained by AMBER cross section measurements in p-p, p-He and He-p channels, compared to NA61 (p-p) and LHC-b (p-He) measurements

100

p-H channel, in three different energy ranges

AMBER

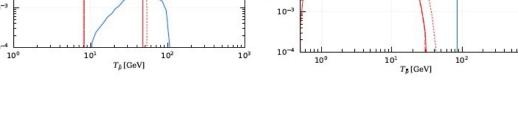


50 - 250 GeV/c

10⁻³
10⁻³
10⁻³
10⁻³
10⁻³
10⁻³
10⁻³
10⁻³

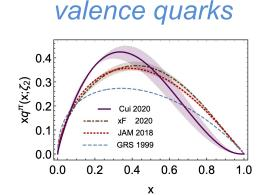
p-He and He-p channels

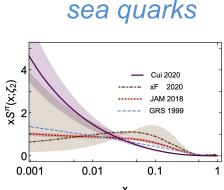


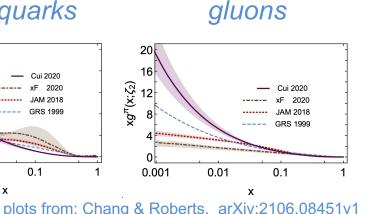


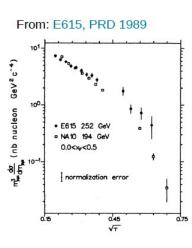


Pion-induced Drell-Yan Status of knowledge of the pion structure









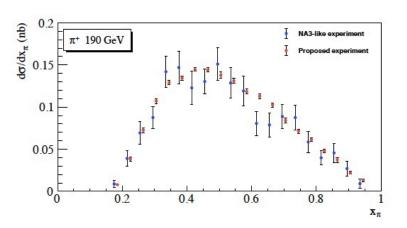
Pion structure status:

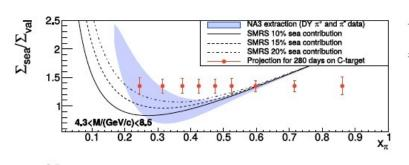
- Scarce data, poor knowledge of valence, sea and glue basically unknown
- Mostly heavy nuclear targets: large nuclear effects
- For some experiments, no information on absolute cross sections
- Two experiments (E615, NA3) have measured so far with both pion beam signs, but only one (NA3) has used its data to separate sea-valence quark contributions
- Discrepancy between different experiments (i.e. NA10, E615)
- Old data, no way to reanalyse them using modern approaches



Probing valence and sea quark distributions of the pion







- Pion structure in pion induced DY
- Expected accuracy as compared to NA3

Experiment	Target type	Beam energy (GeV)	Beam type	Beam intensity (part/sec)	DY mass (GeV/c ²)	DY events
E615	20 cm W	252	π^+ π^-	17.6×10^{7} 18.6×10^{7}	4.05 - 8.55	5000 30000
NA3	30 cm H ₂	200	π^+ π^-	2.0×10^7 3.0×10^7	4.1 – 8.5	40 121
	6 cm Pt	200	π ⁺ π ⁻	2.0×10^{7} 3.0×10^{7}	4.2 – 8.5	1767 4961
	120 cm D ₂	286 140	π^-	65 × 10 ⁷	4.2 - 8.5 4.35 - 8.5	7800 3200
NA10	12 cm W	286 194 140	π-	65 × 10 ⁷	4.2 - 8.5 4.07 - 8.5 4.35 - 8.5	49600 155000 29300
COMPASS 2015 COMPASS 2018	110 cm NH ₃	190	π^{-}	7.0×10^7	4.3 – 8.5	35000 52000
	75 cm C	190	π+	1.7×10^7	4.3 - 8.5 4.0 - 8.5	21700 31000
This exp		190	π^-	6.8×10^{7}	4.3 - 8.5 4.0 - 8.5	67000 91100
	12 cm W	190	π^+	0.4×10^7	4.3 - 8.5 4.0 - 8.5	8300 11700
		190	π-	1.6×10^{7}	4.3 – 8.5 4.0 – 8.5	24100 32100

Isoscalar target + Both positive and negative beams + High statistics



Pion-induced J/ ψ production

polarized

AMBER

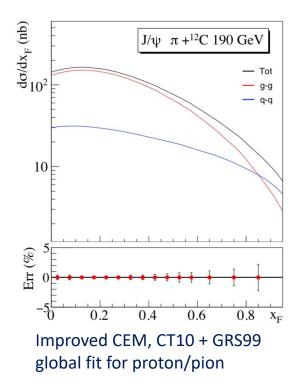
 simultaneously collected with DY data, with large counting rates

Physics objectives:

- Study of the J/ψ (charmonia) production mechanisms (gg–fusion vs $q\bar{q}$ –annihilation), comparison of **CEM** and **NRQCD**
- Probe gluon and quark PDFs of pion
- arXiv:2103.11660v1
- Ψ(2S) signal study, free of feed-down effect from X_{c1} X_{c2}

Cheung and Vogt, priv. comm.

uuu.



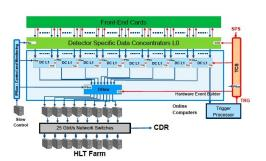
Experiment	Target type	Beam energy (GeV)	Beam type	J/ψ events
		150	π^{-}	601000
NA3 [76]	Pt	280	π^-	511000
NA3 [70]	11	200	π^+	131000
		200	π^-	105000
E700 [120 120]	Cu			200000
E789 [129, 130]	Au	800	p	110000
	Be			45000
	Be			
E866 [131]	Fe	800	p	3000000
	Cu			
	Be			124700
	Al		p	100700
NA50 [132]	Cu	450		130600
	Ag			132100
	W			78100
NA 51 [122]	p	450		301000
NA51 [133]	d	430	p	312000
HERA-B [134]	С	920	p	152000
COMPASS 2015	110 am NII	190		1000000
COMPASS 2018	110 cm NH ₃	190	π^-	1500000
			π^+	1200000
	75 cm C	190	π^{-}	1800000
This exp			p	1500000
This exp			π^+	500000
	12 cm W	190	π^-	700000
			p	700000



Hardware developments




- New triggerless DAQ system, new front-end electronics and trigger logic compatible with triggerless readout
- New large-size PixelGEM detectors
- New large-area micro-pattern gaseous detectors (MPGD)
- High-rate-capable CEDARs detectors (beam line)
- A new RICH-0 detector to extend significantly phase space coverage (lower momenta)










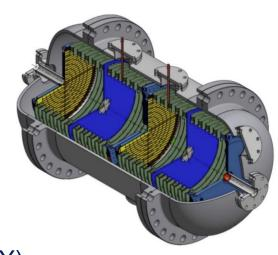









Phase-1 hardware developments

- High-pressure hydrogen filled active TPC (PRM)
- Combined scintillating fibres / silicon tracking system (4 stations) (PRM)
- Triggerless electromagnetic calorimeter electronics (PRM)
- High rate capable silicon-based vertex detector (DY)
- New high-purity and high efficiency di-muon trigger (DY)












Collaboration founding

- currently 189 full members (PhD and above) from 12 countries and ~40 institutions, growing up
- (proto-)Collaboration Board meetings since (April 2019) August 2020
- Since Feb 2021: Memorandum of Understanding writing group
- May 2021: First Collaboration Meeting

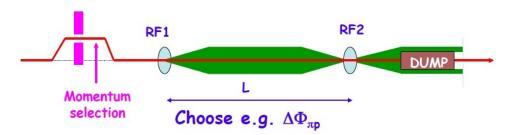


- Second Collaboration Meeting September 2021
- Initial annual budget (for 2022) ~400kCHF
- Submission of Phase-2 Proposal planned for beginning of 2022
- Theory workshop series "Emergence of Hadron Mass"





- Sixth 3-day workshop in September 27-29
- Focus on physics cases for rf-separated hadron beams
- Followed by a 1-day workshop of the CERN accelerator group
- Large physics cases: Kaon-induced meson spectroscopy and Drell-Yan processes



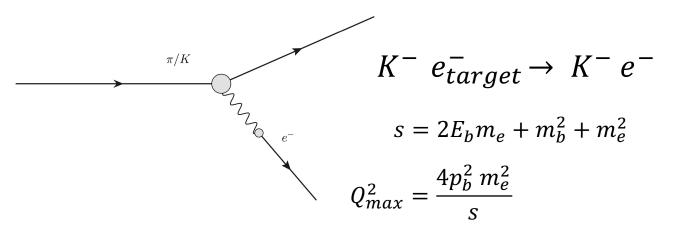
 $\Delta\Phi$ = 2π (L f / c) $(\beta_1^{-1} - \beta_2^{-1})$ with $\beta_1^{-1} - \beta_2^{-1} = (m_1^2 - m_2^2)/2p^2$

Particle species separation by radio-frequency modulation



A physics case with rf-separated kaon beam: kaon radius





S. R. Amendolia, et al., Phys. Lett. B 178, 435 (1986)

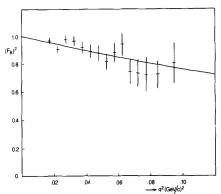


Fig. 3. The measured kaon form factor squared. The line corresponds to the pole fit with $\langle r^2 \rangle = 0.34 \text{ fm}^2$.

Beam	E_b [GeV]	Q^2_{max} [GeV 2]	$E_{b,min}^{\prime}$ [GeV]	Relative charge-radius effect on c.s. at $oldsymbol{Q}_{max}^2$
π	190	0.176	17.3	~40%
K	190	0.086	105.7	~20%
	80	0.066	59.9	~15%
	50	0.037	41.3	~8%

For kaons, a significant increase of the form factor knowledge in the range 0.001 < Q² < 0.07 appears in reach with AMBER using an 80 GeV rf-separated kaon beam



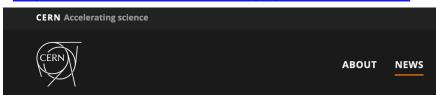
Summary

AMBER

- NA66/AMBER is a new collaboration at CERN dedicated to hadron research at the M2 beamline
- Broad physics program from hadron radii to parton distributions in Drell-Yan processes
- Collaboration formation is ongoing - approach us if interested!

https://amber.web.cern.ch

https://home.cern/news/news/physics/meet-amber



Voir en français

Meet AMBER

The next-generation successor of the COMPASS experiment will measure fundamental properties of the proton and its relatives

8 MARCH, 2021 | By Ana Lopes



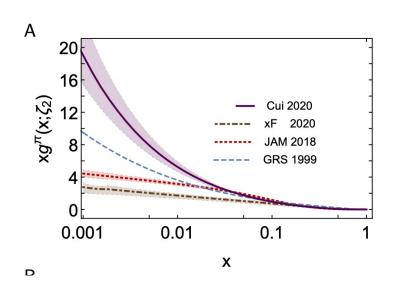




Backup



Pion: Gluon PDF phenomenology and theory



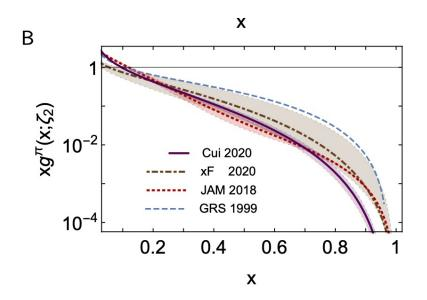
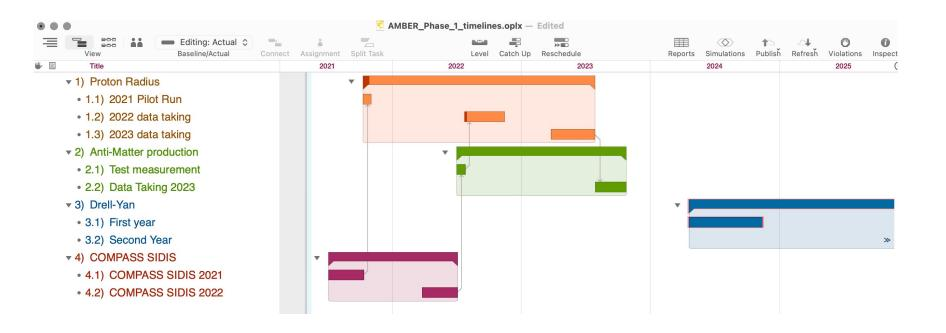


FIG. 4. Glue distribution, $xg^{\pi}(x, \zeta_2 = 2 \text{ GeV})$: solid purple curve, prediction from Ref. [43]. Panel A highlights low-x and Panel B, large-x. The band surrounding this curve expresses a conservative estimate of uncertainty in the prediction, obtained by varying ζ_H by $\pm 10\%$. Comparisons are selected fits to data: dashed blue curve, [32]; dotted red curve and associated band, [33]; dot-dashed brown curve and band, [34].

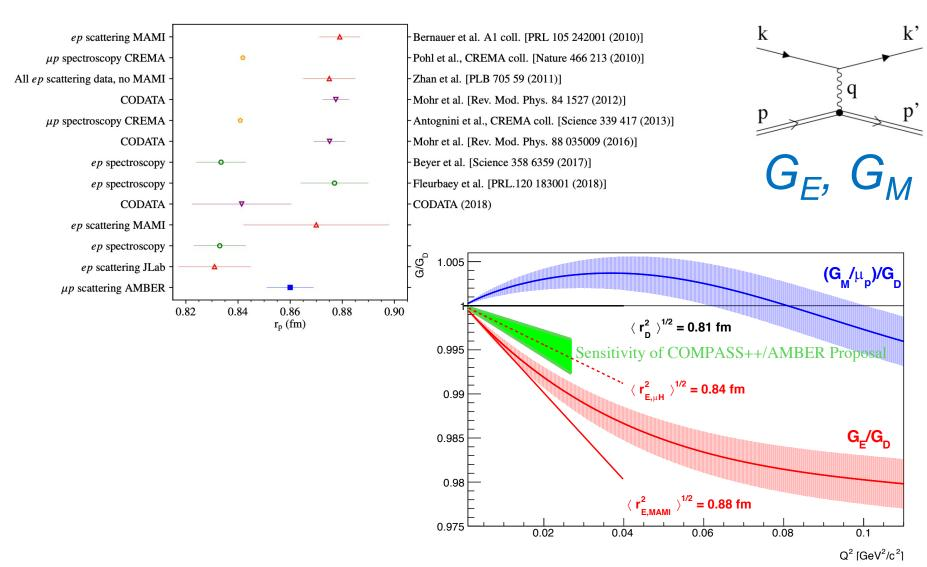


Possible timeline Phase-1





Precision in the context of the puzzle





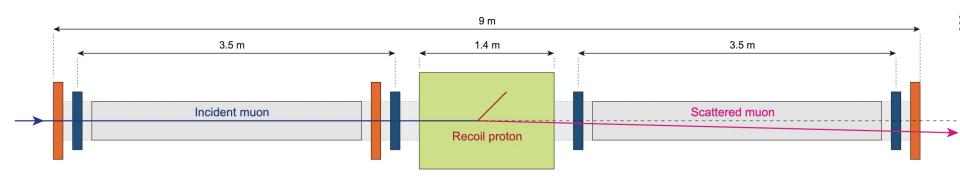
CERN-SPSC-2019-022; SPSC-P-360

AMBER

Proposal for Measurements at the M2 beam line of the CERN SPS

- Phase-1 -

COMPASS++*/AMBER[†]



100 GeV muons of the CERN M2 beamline

Protons in an active-target high-pressure TPC

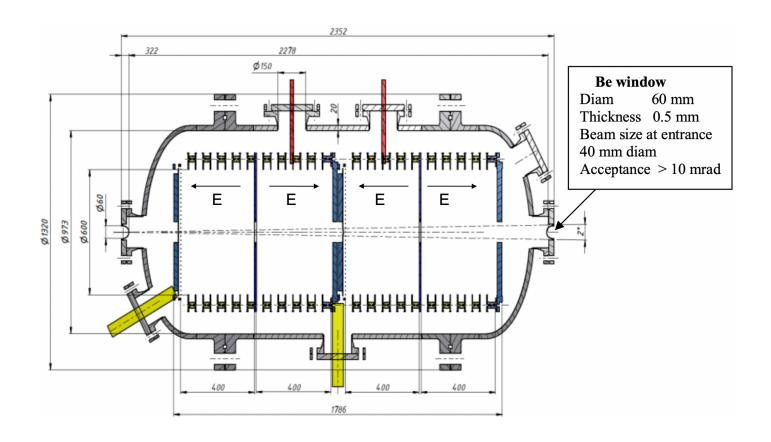
Silicon detectors for precision tracking

200µm SciFi stations for trigger on scattered muons

 inner tracking and ECAL of the COMPASS spectrometer



Active target: high-pressure TPC AMBER



- up to 20 bar pressure
- 600mm diameter of active volume
- reconstruction of recoil energy 0.5-20 MeV (10⁻³...4x10⁻² GeV²)



Schedule for Proton-Charge Radius Measurement

Planning for the upcoming three years

Preliminary feedback SPSC's April meeting:



 Schedule for the setup, preparation and pilot run with the following main data taking and concluding systematic studies. "The AMBER proton radius experiment (core program) will likely run in 2022, keeping again in mind that at this point it is not at all clear how much NA operations will be delayed."

Phase	Year	Task	Time (days)	Particle	p (GeV)	Rate (μ/s)	Comment
Ia	2021	Preparation	100	μ^+/μ^-	160	$10^5 - 10^7$	Parasitic testing of single components
Ib	2021	Pilot run	20	μ^+/μ^-	100	$2 \cdot 10^6$	CEDAR location, down-scaled setup
IIa	2022	Data taking	43	μ^+/μ^-	100	$2\cdot 10^6$	Q^2 : $1.0 \cdot 10^{-3} - 8 \cdot 10^{-3} \text{ GeV}^2/c^2$
IIb	2022	Data taking	107	μ^+/μ^-	100	$2\cdot 10^6$	Q^2 : $2.5 \cdot 10^{-3} - 4 \cdot 10^{-2} \text{ GeV}^2/c^2$
IIIa	2023	Empty target	50	μ^+	100	$2\cdot 10^6$	Empty TPC
IIIb	2023	Energy dep.	25	μ^+/μ^-	60	$2\cdot 10^6$	Multiple scat. and scat. angle
IIIc	2023	Energy dep.	25	μ^+/μ^-	150	$2 \cdot 10^6$	Multiple scat. and scat. angle



 10^{6}

 10^{4}

 10^{2}

 10^{0}

 10^{-2}

 10^{-4}

 $\mathrm{d}\sigma_0^{\mu p} / \mathrm{d}Q^2 \ (\mathrm{mb/(GeV}/c)^2)$

AMBER

COMPASS++/AMBER

Low- Q^2 region

High- Q^2 region

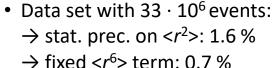
Overlap region

Proposed Q²-Range Measurement

Measurement of elastic μ -p-scattering

Active-target pressurised hydrogen TPC combined with tracking and *COMPASS* spectrometer.

- Direct measurement of recoil-proton energy: $0.001 \le Q^2 / (\text{GeV}^2/c^2) \le 0.02$
- Conservative scenario:
 - \rightarrow Low-Q²: 0.001 $\leq Q^2 / (\text{GeV}^2/c^2) \leq 0.0025$
 - \rightarrow High-Q²: 0.0025 ≤ Q² / (GeV²/c²) ≤ 0.02
- Data taking of 150 days Phase II:
 - \rightarrow 43 days low-Q² at 4 bar
 - \rightarrow 107 days high-Q² at 20 bar



(values from simulation)

		$10^{-6} \frac{1}{10^{-4}}$	10^{-3} 10^{-3} Q^2 (Ge)	10 10
>	$Q^2 \; (\mathrm{GeV}^2/c^2)$	Statistics	Pressure	Comment
	0.0010 - 0.04	70 mio.	20 bar	150 days
	0.0025 - 0.04	37 mio.	20 bar	150 days
	0.0010 - 0.04	6 + 27 mio.	4 + 20 bar	43 + 107 days
	0.0010 - 0.04	12 + 27 mio.	4 + 20 bar	86 + 107 days

fixed $< r^6$

0.5%

0.6%

0.7 %

0.7%

Stat. Prec.

0.9%

1.2 %

1.6 %

1.4%



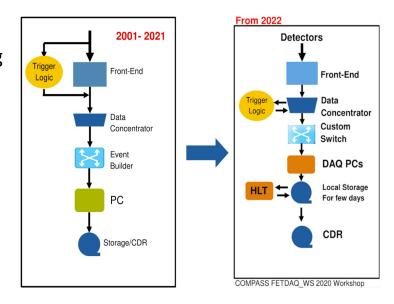
DAQ Status - Trigger-less System

AMBER

New DAQ development

A concept applying continuous DAQ based on the following principals:

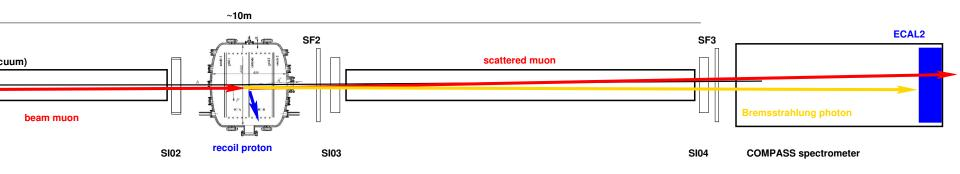
- Trigger-less front-end electronics
- Front-end data can be forwarded to trigger processors
- Hardware event builder stores data until trigger decision
- Status and Plans:
 - → Adaption of DAQ firmware and software (within 2020)
 - → Increase of data rate capability (2/10 GB/s 2022/2023)
 - → Development of digital trigger (iFTDC card since 2019)



	Spill									
	Slice 1 100µs			Slice 2 100µs					Slice 2^20 100µs	
Very slow Detectors (TPC,)	Image 1 50μs		Image 2 Image 1 50µs 50µs			Image 2 50μs		Image 1 50 <i>µs</i>		Image 2 50µs
Slow Detectors (DCs, W45,)	Image 1 500ns		Image 200 500ns	Image 1 500ns		Image 200 500ns		Image 1 500ns		Image 200 500ns
Fast Detectors (Hodoscopes, SciFis,)	Image 1 100ns Image 2 100ns Image 3 100ns Image 4 100ns Image 5 100ns		Image 996 100ns Image 997 100ns Image 998 100ns Image 999 100ns	Image 1 100ns Image 2 100ns Image 3 100ns Image 4 100ns Image 5 100ns		Image 996 100ns Image 997 100ns Image 998 100ns Image 999 100ns		Image 1 100ns Image 2 100ns Image 3 100ns Image 4 100ns Image 5 100ns		image 996 100ns image 998 100ns image 999 100ns image 999 100ns



Bremsstrahlung: real-photon emission along the muon-proton scattering



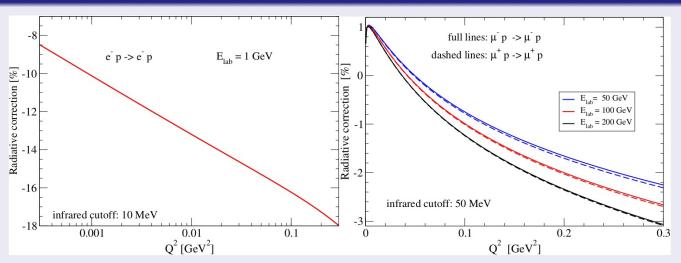
- Bremsstrahlung accompanies the elastic process
- for low-energy photons roughly 1/E_γ ('infrared divergence')
- angular spectrum: peaking in the relativistic case, opening angle $1/\gamma$ [Lorentz factor]
- 100 GeV beam: E_{γ} between 50 MeV and 5 GeV emission probability at θ_{LL} =0.3mrad (Q²=0.001): 5 x10⁻⁴
- Bremsstrahlung events in Q²=0.001...0.04 GeV²/c² about 38000



Radiative corrections for electron and muon scattering







- for soft bremsstrahlung photon energies ($E_{\gamma}/E_{beam}\sim 0.01$), QED radiative corrections amount to $\sim 15\text{--}20\%$ for electrons, and to $\sim 1.5\%$ for muons
- important contribution to the uncertainty of elastic scattering intensities: change of this correction over the kinematic range of interest
- check: impact of exponantiation procedure (stricty valid only for vanishing photon energies): e^- : 2 4%, μ^- : 0.1%
- integrating the radiative tail out to large fraction of beam energy: shifts the correction to smaller values, but only *increases* the uncertainty